

Clinical Pharmacy Services & Center for Health Policy and Research Commonwealth Medicine 333 South Street, Shrewsbury, MA 01545 508.856.6222 | 800.842.9375 commed.umassmed.edu

Evaluating the Impact of Interventions by a Multidisciplinary Pediatric Behavioral Health Medication Initiative (PBHMI) Workgroup on Medication Prescribing Trends in a Medicaid Population

Ashley N. Camilo, PharmD, MBA¹ Neha Kashalikar, PharmD¹ Thomas C. Pomfret, PharmD, MPH, BCPS¹ Donna M. Faber, PharmD, BCPS, BCPP¹ Kimberly Lenz, PharmD² Joel Goldstein, MD³ Karen Clements, ScD² Michael C. Angelini, MA, PharmD, BCPP^{1,4} Patricia Leto, PharmD¹ Paul Jeffrey, PharmD²

¹ UMass Medical School – Clinical Pharmacy Services ² UMass Medical School – Center for Health Policy and Research ³ Massachusetts Department of Mental Health ⁴ Massachusetts College of Pharmacy and Health Sciences – Boston

INTRODUCTION

- In 2011, the U.S. Government Accountability Office (GAO) reported rates of psychotropic prescriptions for foster and non-foster children in Medicaid fee-for service in five states.
- Massachusetts exhibited the highest rate of behavioral health medication (BHM) utilization with 49.3% of all Medicaid children being prescribed a psychotropic medication, and 39.1% of children in foster care prescribed these medications.¹
- In 2012, the U.S. GAO reported a higher prevalence of BHM regimens with \geq 5 medications in foster care children. Antipsychotic use in children covered by Medicaid was twice as likely compared to those privately insured.²

Cases Discussed by PBHMI TCM Workgroup N=277

RESULTS

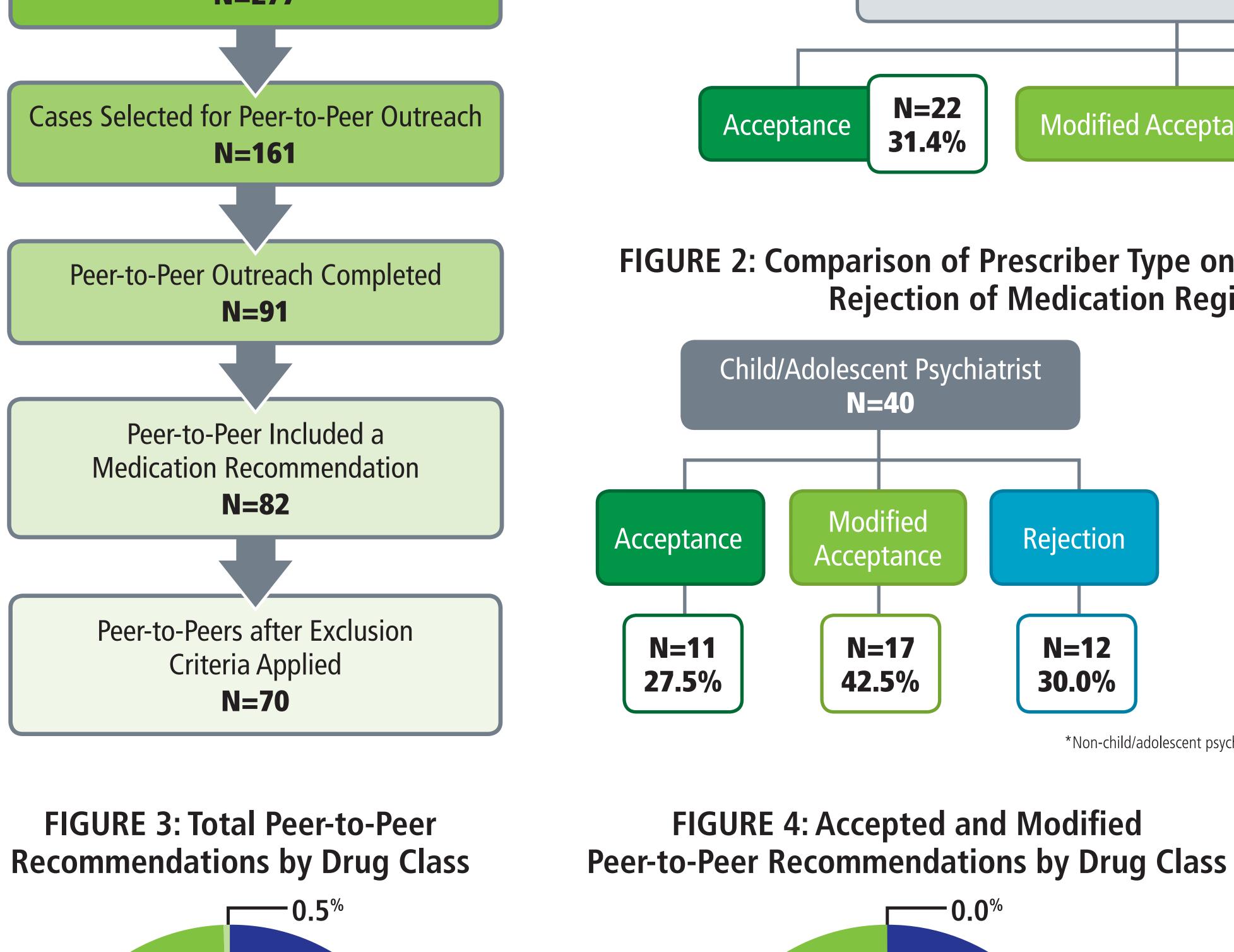
FIGURE 1: Rate of Acceptance of Medication Regimen Recommendations

Total Peer-to-Peer Consultations Assessed N=70

- The Massachusetts Medicaid (MassHealth) Pharmacy Program, in collaboration with the Department of Children and Families and the Department of Mental Health implemented the PBHMI in November 2014.
- Proactively requires prior authorization (PA) for specific medications or combinations of BHMs prescribed to members less than 18 years of age.
- A multidisciplinary therapeutic class management (TCM) workgroup consisting of child/adolescent psychiatrists, pharmacists, and a social worker, retrospectively reviews complex cases.
- Interventions include telephonic prescriber outreach by a child/ adolescent psychiatrist to discuss opportunities for regimen simplification, drug interactions or toxicity, and to encourage evidence-based practices.

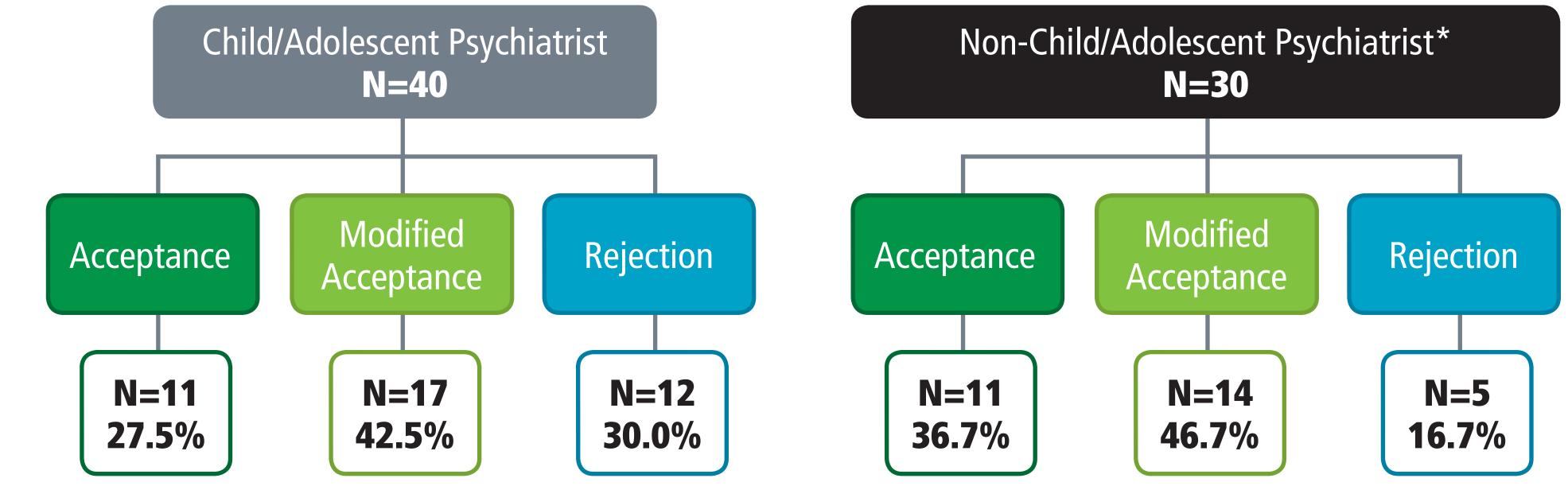
OBJECTIVES

- Primary Objective: To determine the impact of the PBHMI telephonic peer-to-peer outreach program in modifying prescribing trends by assessing the rate of acceptance, modified acceptance, or rejection of medication interventions suggested by the workgroup.
- **Secondary Objectives:** To assess the impact of prescriber type and medication class on peer-to-peer outreach outcomes. In addition, to



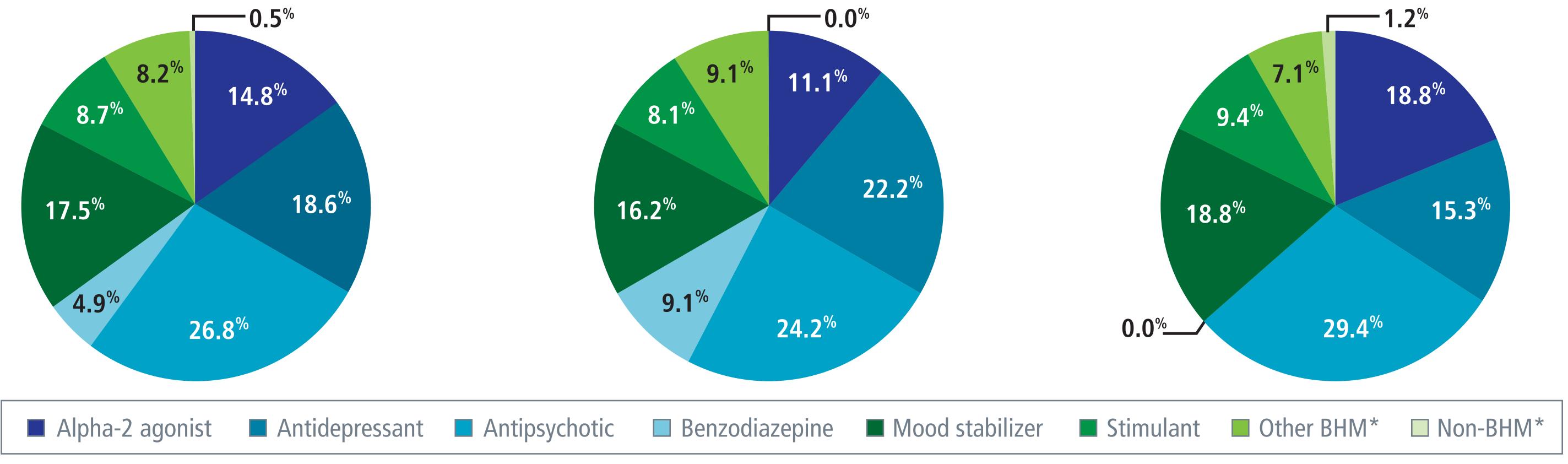
N=17 N=31 **Modified Acceptance** Rejection 44.3% 24.3%

FIGURE 2: Comparison of Prescriber Type on Acceptance, Modified Acceptance and **Rejection of Medication Regimen Recommendations**



*Non-child/adolescent psychiatrists include: nurse practitioners, neurologists, pediatricians, general or adult psychiatrists.

FIGURE 5: Rejected Peer-to-Peer **Recommendations by Drug Class**



assess prescriber satisfaction with the peer-to-peer outreach process.

METHODS

Population Selection

 MassHealth members identified as candidates for a peer-to-peer outreach call based upon PBHMI TCM workgroup review during the time period of September 1, 2015 through August 28, 2016 who had continuous coverage throughout the TCM review and no third party liability (TPL).

Primary Outcome

- Case data was utilized to collect the types of interventions, number of peer-to-peer consultations conducted, and suggested medication recommendations.
- Pharmacy claims and subsequent PA submissions were analyzed to assess medication regimens prior to workgroup intervention, as well as changes to the medication regimen after the peer-to peer-discussion.
- Peer-to-peer recommendations were categorized as:
- Acceptance of a recommendation: Change to a regimen discussed during the peer-to-peer
- > Modified acceptance: When ≥ 1 recommendation was implemented or a prescriber implemented a change that was revised from the original recommendation
- > Rejection: A prescriber did not modify the regimen discussed

Secondary Outcomes

- The rate of acceptance was assessed based upon type of prescriber and the medication class being recommended.

^{*}Other BHMs include atomoxetine, buspirone, benztropine, cyproheptadine, and amantadine. Non-BHMs include metformin

Did you find the peer-to-peer with a PBHMI TCM child/adolescent psychiatrist helpful?	TYES	🗖 NO				
How satisfied were you with the scheduling process?	1	2	3	– 4	5	
Did the intervention(s) suggested during the peer-to-peer change your approach to managing the individual patient?	TYES	n NO				
Did the intervention(s) suggested during the peer-to-peer change your overall approach to managing all patients within your practice?	T YES	NO				
How valuable did you find the amount of time required to participate in the peer-to-peer?	1	2	3	1 4	5	
Did the peer-to-peer increase your understanding of additional available resources for	TYES	NO				

 An anonymous and voluntary survey was faxed to prescribers who participated in a peer-to-peer to assess prescriber satisfaction.

patient care?

DISCUSSION

- Peer-to-peer outreach calls conducted by the TCM workgroup resulted in a medication regimen recommendation acceptance rate of 31.4%, modified acceptance rate of 44.3%, and rejection rate of 24.3%.
- Recommendations made during a peer-to-peer were more likely to be accepted or modified by a non-child/adolescent psychiatrist than a child/ adolescent psychiatrist. Recommendations were more likely to be rejected by a child/adolescent psychiatrist than a non-child/adolescent psychiatrist (Figure 2; P=0.4106).
- Antipsychotics were recommended for change most frequently during a peer-to-peer, accounting for 26.8% of recommendations.
- Recommended changes for regimens containing a benzodiazepine had the highest likelihood of prescriber acceptance.
- All recommendations (N=9) were accepted (P=0.0758).

LIMITATIONS

- Changes to member regimens may not be fully reflected by data collected from pharmacy claims or PA submissions.
- Cases where a peer-to-peer consultation occurred earlier in the study period may have allowed for more interventions to take place, as opposed to peerto-peers completed towards the end of the study period.
- The PBHMI TCM workgroup routinely reviews cases for members with TPL; however, a lack of access to pharmacy claims data for these members prevents their inclusion in this analysis and therefore, maybe not represent the true impact of the program.
- The sample size during the study period was not large enough to exhibit statistical significance between subgroups.
- Acceptance of recommendations may have been limited by additional factors including a member changing providers, care settings, or a decline in mental health status.
- This is an interim analysis and results for the prescriber survey are pending.

CONCLUSION

- The results of this analysis suggest a peer-to-peer outreach program is associated with increased awareness and implementation of evidencebased medicine in a pediatric population treated with behavioral health medications.
- The type of prescriber and medication class being recommended for change may have an impact on the likelihood of recommendation acceptance.
- Full results anticipated in May 2017.

REFERENCES

- GAO Report to Congressional Requesters. Foster Care Children. HHS Guidance could help states improve oversight or psychotropic prescriptions. December 2011. GAO-12-201.
- 2 GAO Report to Congressional Requesters. Children's Mental Health. Concerns remain about appropriate services for children in Medicaid and foster care. December 2012. GAO-13-15.

DISCLOSURES/ACKNOWLEDGMENTS

The authors have no financial disclosures.